



OKLAHOMA HORSE RACING COMMISSION AUDIT REPORT OF GAMING OPERATIONS WILL ROGERS DOWNS AND REMINGTON PARK

Contract Audit

December 2021

Cindy Byrd, CPA
State Auditor & Inspector

OKLAHOMA HORSE RACING COMMISSION AUDIT REPORT OF GAMING OPERATIONS WILL ROGERS DOWNS AND REMINGTON PARK DECEMBER 2021



Cindy Byrd, CPA | State Auditor & Inspector

2300 N. Lincoln Blvd., Room 123, Oklahoma City, OK 73105 | 405.521.3495 | www.sai.ok.gov

January 13, 2022

TO THE MEMBERS OF THE OKLAHOMA HORSE RACING COMMISSION

Transmitted herewith is the Audit Report of Gaming Operations for Will Rogers Downs and Remington Park for the month of December 2021. The report is the result of our monitoring and data accumulation in accordance with the State Auditor and Inspector's contract with the Oklahoma Horse Racing Commission (OHRC) and Title 3A of the Oklahoma Statutes for Gaming.

The goal of the State Auditor and Inspector is to promote accountability and fiscal integrity in state and local government. Maintaining our independence as we provide this service to the taxpayers of Oklahoma is of utmost importance.

We wish to take this opportunity to express our appreciation for the assistance and cooperation extended to our Office during our engagement.

Sincerely,

CINDY BYRD, CPA

OKLAHOMA STATE AUDITOR & INSPECTOR



TABLE OF CONTENTS

	<u>Page</u>
STATE AUDITOR AND INSPECTOR LETTER	4
TOTAL GAMING REVENUE	5
COMPARISON OF PRIOR MONTH AND PRIOR YEAR	6
YEAR TO DATE GAMING TOTALS	7
WILL ROGERS DOWNS REVENUE	8
REMINGTON PARK REVENUE	9
PRIOR TWELVE MONTH GRAPH	10



Cindy Byrd, CPA | State Auditor & Inspector

2300 N. Lincoln Blvd., Room 123, Oklahoma City, OK 73105 | 405.521.3495 | www.sai.ok.gov

TO THE MEMBERS OF THE OKLAHOMA HORSE RACING COMMISSION

We performed an audit in accordance with the OHRC Gaming Contract and Title 3A of the Oklahoma Statutes for Gaming. The information presented in this report is derived from gaming data obtained from the gaming vendors and licensees located at Will Rogers Downs and Remington Park for the month of December 2021.

Because our procedures do not constitute an audit conducted in accordance with generally accepted auditing standards, we do not express such an opinion on the information. This report relates only to this information and does not extend to any financial statements of the racetracks or racinos.

In planning and performing these procedures, we considered the internal control structure of the gaming departments; however, our procedures were substantially less in scope than the procedures we would have applied if we had been engaged to express an opinion on the internal controls. Accordingly, we do not express an opinion on their internal control structure.

Sincerely,

CINDY BYRD, CPA

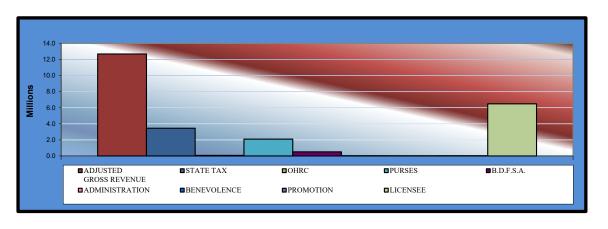
OKLAHOMA STATE AUDITOR & INSPECTOR

January 13, 2022



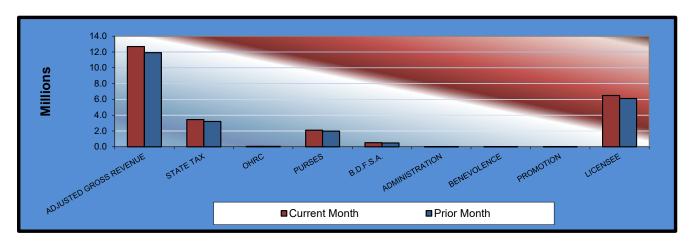
Gaming at Oklahoma Horse Racing Tracks Will Rogers Downs and Remington Park Total Gaming Revenue December 2021

Gaming Days This Month	<u>TOTAL</u> 62	WILL ROGERS DOWNS 31	REMINGTON PARK 31
Adjusted Gross Revenue	<u>\$12,678,604.78</u>	<u>\$1,806,235.61</u>	\$10,872,369.17
State Tax			
General Revenue Fund	413,080.12	21,674.83	391,405.29
Education Reform	3,029,254.19	158,948.73	2,870,305.46
Oklahoma Horse Racing Commission	63,393.02	9,031.18	54,361.84
Purse Fund			
<u>Purses</u>			
Thoroughbred	1,098,034.87	233,749.46	864,285.41
Quarterhorse	895,230.33	214,001.66	681,228.67
Paint & Appaloosa	106,985.55	23,777.95	83,207.60
Breeding Development Fund			
Special Account			
Thoroughbred	210,731.04	28,211.14	182,519.90
Quarterhorse	282,658.97	21,762.88	260,896.09
Paint & Appaloosa	23,891.03	2,418.10	21,472.93
Administration			
Thoroughbred	13,423.24	2,686.78	10,736.46
Quarterhorse	12,080.92	2,418.10	9,662.82
Paint & Appaloosa	1,342.33	268.68	1,073.65
Benevolence			
Thoroughbred	6,711.62	1,343.39	5,368.23
Quarterhorse	6,040.46	1,209.05	4,831.41
Paint & Appaloosa	671.16	134.34	536.82
<u>Promotions</u>			
Thoroughbred	13,423.24	2,686.78	10,736.46
Quarterhorse	12,080.92	2,418.10	9,662.82
Paint & Appaloosa	1,342.33	268.68	1,073.65
Licensee	\$6,488,229.44	\$1,079,225.78	\$5,409,003.66



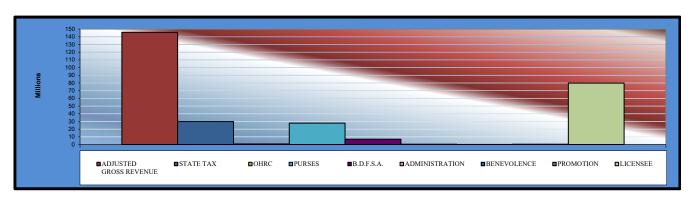
Gaming at Oklahoma Horse Racing Tracks Will Rogers Downs and Remington Park Comparison of Prior Month and Prior Year December 2021

	TOTAL	PRIOR MONTH	% CHANGE	December 2020	% CHANGE
Gaming Days	62	60	3.33%	62	0.00%
Adjusted Gross Revenue	\$12,678,604.78	\$11,909,867.79	6.45%	\$9,424,454.41	34.53%
State Tax					
General Revenue Fund	413,080.12	384,359.45	7.47%	310,152.26	33.19%
Education Reform	3,029,254.19	2,818,635.99	7.47%	2,274,449.97	33.19%
Oklahoma Hores Basing					
Oklahoma Horse Racing Commission	63,393.02	59,549.34	6.45%	47,122.27	34.53%
				·	
Purse Fund					
<u>Purses</u> Thoroughbred	1,098,034.87	1,039,100.98	5.67%	825,986.45	32.94%
Quarterhorse	895,230.33	849,496.93	5.38%	658,256.99	36.00%
	•		5.56% 5.57%	·	35.74%
Paint & Appaloosa	106,985.55	101,342.56	5.57 70	78,815.38	35.7470
Breeding Development Fund Special Account					
Thoroughbred	210.731.04	197.774.93	6.55%	140.578.25	49.90%
Quarterhorse	282,658.97	263,691.39	7.19%	211,651.24	33.55%
Paint & Appaloosa	23,891.03	22,345.04	6.92%	17,841.10	33.91%
Administration	23,091.03	22,343.04	0.92 /0	17,041.10	33.9170
Thoroughbred	13,423.24	12,685.90	5.81%	9,913.48	35.40%
Quarterhorse	12,080.92	11,417.31	5.81%	8,922.13	35.40%
Paint & Appaloosa	1,342.33	1,268.59	5.81%	991.34	35.41%
Benevolence	1,042.00	1,200.39	3.0170	331.34	33.4170
Thoroughbred	6,711.62	6,342.96	5.81%	4,956.74	35.40%
Quarterhorse	6,040.46	5,708.66	5.81%	4,461.07	35.40%
Paint & Appaloosa	671.16	634.29	5.81%	495.68	35.40%
Promotions	07 1.10	034.23	3.0170	490.00	33.40 /0
Thoroughbred	13,423.24	12,685.90	5.81%	9,913.48	35.40%
Quarterhorse	12,080.92	11,417.31	5.81%	8,922.13	35.40%
Paint & Appaloosa	1,342.33	1,268.59	5.81%	991.34	35.41%
т апт и дррагооза	1,072.00	1,200.09	3.0170	331.34	JJ.+ 1 /0
Licensee	\$6,488,229.44	\$6,110,141.67	6.19%	\$4,810,033.11	34.89%



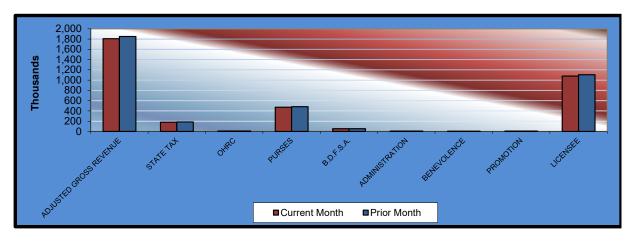
Gaming at Oklahoma Horse Racing Tracks Will Rogers Downs and Remington Park Year to Date Gaming Totals Comparison December 2021

	WILL ROGERS	REMINGTON	2021	2020	%
	DOWNS	PARK	TOTAL	TOTAL	CHANGE
Gaming Days This Year	362	365	727	594	22.39%
Adjusted Gross Revenue	\$22,134,794.89	\$123,657,475.37	\$145,792,270.26	\$101,738,406.75	43.30%
Adjusted Gross Nevertue	φ22,104,704.00	φ120,007,470.07	ψ1+0,7 02,27 0.20	φ101,700,400.70	40.0070
State Tax					
General Revenue Fund	265,617.51	3,311,669.12	3,577,286.63	2,192,432.23	63.17%
Education Reform	1,947,861.94	24,285,573.48	26,233,435.42	16,077,836.36	63.17%
Oklahoma Horse Racing Commission	110,673.96	618,287.36	728,961.32	508,692.00	43.30%
Purse Fund					
Purses					
Thoroughbred	2,647,019.20	11,979,249.66	14,626,268.86	10,695,134.18	36.76%
Quarterhorse	2,423,391.66	9,334,240.94	11,757,632.60	8,529,644.89	37.84%
Paint & Appaloosa	269,265.66	1,140,116.11	1,409,381.77	1,026,056.00	37.36%
Breeding Development Fund	,	, -, -	,,	, ,	
Special Account					
Thoroughbred	319,467.82	2,364,146.64	2,683,614.46	1,964,734.72	36.59%
Quarterhorse	246,446.60	3,574,815.73	3,821,262.33	2,864,237.29	33.41%
Paint & Appaloosa	27,382.97	294,223.51	321,606.48	239,930.91	34.04%
Administration					
Thoroughbred	30,425.50	147,111.76	177,537.26	129,844.82	36.73%
Quarterhorse	27,382.97	132,400.58	159,783.55	116,860.35	36.73%
Paint & Appaloosa	3,042.58	14,711.18	17,753.76	12,984.50	36.73%
<u>Benevolence</u>					
Thoroughbred	15,212.77	73,555.89	88,768.66	64,922.43	36.73%
Quarterhorse	13,691.48	66,200.30	79,891.78	58,430.13	36.73%
Paint & Appaloosa	1,521.27	7,355.58	8,876.85	6,492.22	36.73%
<u>Promotions</u>					
Thoroughbred	30,425.50	147,111.76	177,537.26	129,844.82	36.73%
Quarterhorse	27,382.97	132,400.58	159,783.55	116,860.35	36.73%
Paint & Appaloosa	3,042.58	14,711.18	17,753.76	12,984.50	36.73%
Licensee	\$13,725,539.95	\$66,019,594.01	\$79,745,133.96	\$56,990,484.05	39.93%



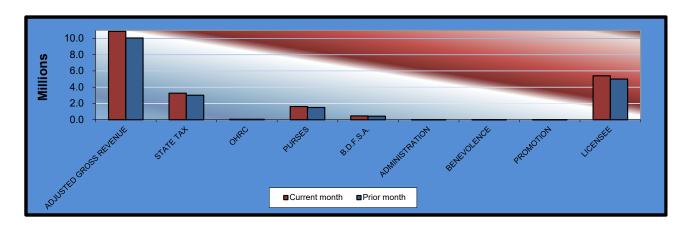
Gaming at Oklahoma Horse Racing Tracks Will Rogers Downs and Remington Park Will Rogers Downs Revenue December 2021

Will Rogers Downs	CURRENT MONTH	PRIOR MONTH	% CHANGE	December 2020	% CHANGE
Gaming Days	31	30	3.33%	31	0.00%
Adjusted Gross Revenue	\$1,806,235.61	\$1,849,824.43	-2.36%	\$1,213,670.43	48.82%
State Tax					
General Revenue Fund	21,674.83	22,197.89	-2.36%	14,564.04	48.82%
Education Reform	158,948.73	162,784.54	-2.36%	106,803.00	48.82%
Oklahoma Horse Racing					
Commission	9,031.18	9,249.12	-2.36%	6,068.35	48.82%
Purse Fund					
<u>Purses</u>					
Thoroughbred	233,749.46	239,390.41	-2.36%	157,064.14	48.82%
Quarterhorse	214,001.66	219,166.05	-2.36%	143,794.92	48.82%
Paint & Appaloosa	23,777.95	24,351.79	-2.36%	15,977.22	48.82%
Breeding Development Fund					
Special Account					
Thoroughbred	28,211.14	28,891.95	-2.36%	18,956.01	48.82%
Quarterhorse	21,762.88	22,288.07	-2.36%	14,623.21	48.82%
Paint & Appaloosa	2,418.10	2,476.45	-2.36%	1,624.80	48.82%
<u>Administration</u>					
Thoroughbred	2,686.78	2,751.61	-2.36%	1,805.33	48.82%
Quarterhorse	2,418.10	2,476.45	-2.36%	1,624.80	48.82%
Paint & Appaloosa	268.68	275.16	-2.35%	180.53	48.83%
<u>Benevolence</u>					
Thoroughbred	1,343.39	1,375.81	-2.36%	902.67	48.82%
Quarterhorse	1,209.05	1,238.23	-2.36%	812.40	48.82%
Paint & Appaloosa	134.34	137.58	-2.35%	90.27	48.82%
<u>Promotions</u>					
Thoroughbred	2,686.78	2,751.61	-2.36%	1,805.33	48.82%
Quarterhorse	2,418.10	2,476.45	-2.36%	1,624.80	48.82%
Paint & Appaloosa	268.68	275.16	-2.35%	180.53	48.83%
Licensee	\$1,079,225.78	\$1,105,270.10	-2.36%	\$725,168.08	48.82%



Gaming at Oklahoma Horse Racing Tracks Will Rogers Downs and Remington Park Remington Park Revenue December 2021

Remington Park	CURRENT	PRIOR	%	December	%
Gaming Days	<u>MONTH</u> 31	<u>MONTH</u> 30	<u>CHANGE</u> 3.33%	2020 31	<u>CHANGE</u> 0.00%
Garring Days	31	30	3.33 /0	31	0.00 /0
Adjusted Gross Revenue	\$10,872,369.17	\$10,060,043.36	8.07%	\$8,210,783.98	32.42%
State Tax					
General Revenue Fund	391,405.29	362,161.56	8.07%	295,588.22	32.42%
Education Reform	2,870,305.46	2,655,851.45	8.07%	2,167,646.97	32.42%
Oklahoma Horse Racing	54.004.04	50,000,00	0.070/	44.050.00	00.400/
Commission	54,361.84	50,300.22	8.07%	41,053.92	32.42%
Purse Fund					
<u>Purses</u>					
Thoroughbred	864,285.41	799,710.57	8.07%	668,922.31	29.21%
Quarterhorse	681,228.67	630,330.88	8.07%	514,462.07	32.42%
Paint & Appaloosa	83,207.60	76,990.77	8.07%	62,838.16	32.42%
Breeding Development Fund					
Special Account					
Thoroughbred	182,519.90	168,882.98	8.07%	121,622.24	50.07%
Quarterhorse	260,896.09	241,403.32	8.07%	197,028.03	32.42%
Paint & Appaloosa	21,472.93	19,868.59	8.07%	16,216.30	32.42%
<u>Administration</u>					
Thoroughbred	10,736.46	9,934.29	8.07%	8,108.15	32.42%
Quarterhorse	9,662.82	8,940.86	8.07%	7,297.33	32.42%
Paint & Appaloosa	1,073.65	993.43	8.08%	810.81	32.42%
<u>Benevolence</u>					
Thoroughbred	5,368.23	4,967.15	8.07%	4,054.07	32.42%
Quarterhorse	4,831.41	4,470.43	8.07%	3,648.67	32.42%
Paint & Appaloosa	536.82	496.71	8.08%	405.41	32.41%
<u>Promotions</u>					
Thoroughbred	10,736.46	9,934.29	8.07%	8,108.15	32.42%
Quarterhorse	9,662.82	8,940.86	8.07%	7,297.33	32.42%
Paint & Appaloosa	1,073.65	993.43	8.08%	810.81	32.42%
Licensee	\$5,409,003.66	\$5,004,871.57	8.07%	\$4,084,865.03	32.42%



Gaming at Oklahoma Horse Racing Tracks Will Rogers Downs and Remington Park Prior Twelve Month Graph December 2021

